## **Grate Tiles™**


## Installation

Jonite Grate Tiles™ are standard non-perforated solid slabs that have the same material composition and colour as Jonite grates. They are mainly used when a drain encounters an irregular joint or to fill an odd end of a drain.

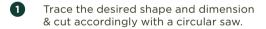
Light-duty(pedestrian-rated) models can be cut on-site by the installer, as shown below. Heavy-duty(vehicular-rated) models must be factory fabricated according to templates or full-scale CAD drawings provided by the installer.

## LIGHT-DUTY GRATE TILES™

Light-Duty Grate Tiles™ are not reinforced and can be easily cut on-site with a circular saw. The shape and dimension required can be easily traced and cut on the Grate Tile™ as desired. It is important to note that the minimum length of the Grate Tile™ being supported must be at least 50mm.



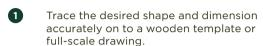
**IMPORTANT:** Supported length of the Grate Tile™ must be at least 50mm




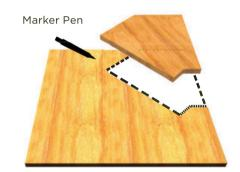


## HEAVY-DUTY GRATE TILES™

Heavy-Duty Grate Tiles™ cannot be cut on-site due to their thick heavy reinforcements within. The shape and dimension required must be accurately traced onto a piece of cardboard or plywood. Alternatively, the installer can determine them onto a full-scale CAD drawing. The shape and reinforcements of the Grate Tiles™ will then be fabricated according to the templates or drawings provided.







Send cut templates or drawings to Jonite for fabrication.

